

Tavistock College

Year 7 Introduction

to



The Library


..... A Quiet Place To Study

Headstart Homework Club Runs Tuesdays and Thursdays in the Library from 3.20-5.00pm

Tutor Group:

English Teacher: _____







Welcome to the College Library.



Exciting fiction and non-fiction books for you to study or borrow. Check out the shelves or use "Searchstar" & the library catalogue. See Pg6.

Liven up your homework / classwork with facts and pictures from books and the Internet.

Computers may be booked in advance for use at lunchtimes and a photocopier is available.

Open up one of the magazines, newspapers, play chess, draughts or use the "Jigsaw Library".

Make the most of our Headstart Homework club.

Enjoy all the facilities the Library has to offer. Why not visit your library website @ www.tavistockcollege.devon.sch.uk/library & find out more. See Pg7.



Mrs Worrall Librarian



LIBRARY STUDENT USER GUIDE

Please speak quietly at all times you must respect the study needs of other Library users.

Books are initially loaned for 2 weeks you may renew if no one else wishes to borrow.

You may be charged for lost/damaged books so don't lend to a friend.

You can reserve a book so that when it is returned you are notified and can take it out yourself - just use your library pin number to access your student account in Search Star

If you would like the Library to buy a book it does not have, write the details in the 'Gap Book' on the counter for the Librarian to consider.

Eating, drinking and chewing gum are not allowed in the Library neither is the use of personal stereos or mobile phones.

For health and safety reasons bags etc must be placed in the Library 'Bag Store'.

This is designed to help all students use the Library effectively

Personal Organisers with timetable, need to be shown at break/lunch times to a member of Library staff and students sent from class need to show a slip/Organiser signed by their teacher.

For shared study a maximum of 2 students allowed per PC.

NO COMPUTER GAMES ALLOWED.

To avoid disappointment PCs need to be booked in advance for lunch times -please ask at counter.

Please use all Library equipment with care
- others will need it after you.
Misuse of computers, books or other
Library equipment will be treated very seriously.

Headstart Homework Club runs Tuesdays and Thursdays in the Library from 3.20 - 4.40.

If you need help to find a book/information just ask a member of Library staff.



BOOKS IN THE LIBRARY

The Library is divided into:


FICTION BOOKS

Made up stories about imaginary people or events.

These are shelved near the entrance to the Library on the left hand side.

Fiction books are arranged in ALPHABETICAL order

using the author's surname.



HOW TO FIND A BOOK **FICTION** (Story) Do you know the authors name? Yes No Look in the Sections for the author's name Found it? No Yes END

----ASK FOR HELP----

NON-FICTION BOOKS

True fact or information books.
These are kept on shelves on either side of the computer tables.
They are arranged under <u>SUBJECT</u> areas such as history, Sport and Cookery.
They each have a

They each have a subject or Dewey number between 001 and 999 on the spine of the book. Each of the 10 sections are colour coded to help you find your subject on the shelves..... So follow the rainbow.

There is also a useful booklet called "Where's That Book" on top of the book shelves to help you.



Do you know the Dewey Number for the subject?

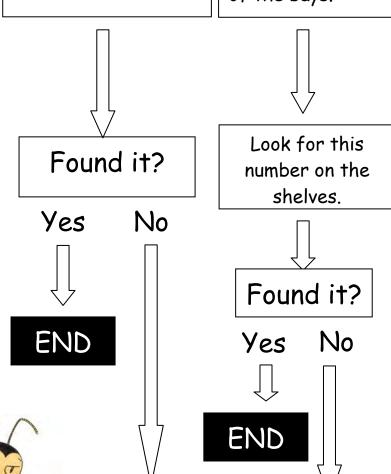
Look for this number on the non-fiction

Yes

shelves.

Use "Where's that Book" or guides at the end of the bays.

No



ASK FOR HELP

'Eclipse'& The Library Catalogue

Is available on any PC in the college.

YOU can:-

- Browse the fiction, search out your favourite authors.
- Check out the non-fiction, every subject under the sun has its own Dewey classification number on its spine.
- Use the website link to check out over 300 websites!
- Write a book review of a book you've borrowed.
- Use your password and pin number to access your account and check what you have out on loan.
- Use your pin number and password to reserve a book. If the title of the book you want is printed in red, green or blue then it is out on loan but, you can reserve it yourself, using your pin number and password. We'll let you know via your tutor when it is ready for you to collect from the library. *If the title is printed in black, there's no need to reserve pick it up from the shelf and have it issued straight away.

To Use:-

- > Double click on Curriculum Software.
- > Double click on Library Folder.
- > Double click on the 'Searchstar' icon.





The Library Website

Is available on any PC at home or in college!

YOU can:-

- Look at the library displays that other students have made.
- Read all about it' find out what's going on by reading the library news!
- Follow the virtual library induction, find out how the library works and follow the map.
- Do the on-line quiz, have fun and earn 'Tavi Track' points or reward points.

To Use: -

- Go to the college website http://www.tavistockcollege.devon.sch.uk/
- > Click on current students
- > Click on the library

OR GO STRAIGHT TO

> www.tavistockcollege.devon.sch.uk/library

Happy browsing!





CONGRATULATIONS

You have completed your

INTRODUCTION TO THE LIBRARY



If you bring this completed booklet to The Library you will receive 2 merit marks.

Signed:	 	
J		
Date:		



YEAR 7 LIBRARY INDUCTION

Name:				
Tutor:				
Please answer the following questions. This will help me find out a little about you and the books you like to read. I can then make sure the Library has the kind of books you like.				
1. Who are your favourite authors?				
2. What is your favourite book?				
3. Dic	d you borrow a book today?			
Yes	No			
If you answered Yes, what was it?				
4. If it?	you answered No to question number 3 why was			

